# Design Simulation Station to Produce Electricity and Water Desalination to Solve the Problem of Shortage of Energy and Drinking Water in the Gaza Strip

#### Alaa MA Musalam\*‡

\*Faculty of Engineering and Applied Art, University College of Science and Technology, K/Younis, Gaza Strip, Palestinian National Authority

(alaa musalam@hotmail.com)

<sup>‡</sup> Corresponding Author; Alaa MA Musalam, Faculty of Engineering and Applied Art, University College of Science and Technology, K/Younis, Gaza Strip, Palestinian National Authority, alaa\_musalam@hotmail.com

Received: 07.01.2014 Accepted: 09.02.2014

**Abstract-** This study investigates how can establish a system to solve the problem of energy shortage and lack of drinking water in the Gaza Strip as a particular case study. Through the development of a vision for a common system equipment to solve two problems in Gaza. Using a simulation of the production processes of energy and water in the hybrid system. In an attempt to address this research's nature is purely experimental like Simulation, using the existing laboratory at the College of Science and Technology, City of K/Younis, Gaza Strip. A particular finding emerges in this study which argues for water energy being important because it may well substitute the shortages in energy power and drink water supply in developing countries. A hyper system will make up the shortage of energy equivalent to 64.7% and the lack of water is equivalent 36.45%.

**Keywords-** Gaza; power shortages; A hyper system; Simulation.

#### 1. Introduction

Generally, water quantity amounts to three quarters of the earth size; this quantity leads to heat capacity which is as four times as the air, thereby releasing a large quantity of free energy that would in accord to the World Energy Council feed the entire world with pure energy generated from the solar energy. Notably, in case of not using this energy; it spreads out amid the ocean, as Monsieur Girad initiates the basis to mobilize the wheel in 1799 using the sea waves' movements.

Renewable energy has therefore attracted attention worldwide. Indeed, 13.8% of the energy consumed across the world is generated from the renewable energy resources that steadily increases in use and also improves over the time [1]. Albeit in different ways, existing renewable energy resources

are classified into four categories [2] as follows: the energy emerged as a result of tidal power; wave convertor; the energy emerging from temperature differences and finally other energy resources, yet under investigation, for example density difference. These categories are all concerned with generating energy only, yet the costs deemed essential in so doing remain at a high level due to continued maintenance [3]. In comparison with the energy produced from fuel, the work on alternative energy [4]; for example sun light and see water, represents an alternative energy that is expected to be less in costs within 10 years' time, thereby reaching 2750 kwh/m² per year. Moreover, desalination is possible using thermal processes in an attempt to obtain 500 million m³/year; sufficient enough to overcome the costly level of traditional energy production.

In response, Mazen Deep [5] develops an innovative approach in an attempt to generate electricity from sea waves

in Syria. He found that high and speedy waves of two days per month are sufficient enough to produce  $10 \text{MW/m}^3/\text{s}$ . However, Deep's approach is costly due to the need to perform mechanical maintenance of the machines installed for the project. Vining [6] uses overtopping and states that the driving force to produce energy emerges from the difference of the see level and the filled overtopping. Nevertheless, the problem lies in the quantity of water that floods from the waves as a result of both size and height – that is, in case the sea waves are not high enough, the energy produced is insufficient because Vining's idea largely depends upon the difference in see water levels in the effort to generate energy.

Nevertheless, hydropower remains an energy resource, reaching 50% out of the total green energy. In essence, the world production of energy reaches 860 GW [2]. By taking into account the steadily increase in fuel prices despite the continued improvements the energy resulted from hydropower is costly effective in the near future [3]. The literature shows that there are two methods commonly used for see water desalination. The first is termed 'Reverse Osmosis' that separates the salt through modified membranes with high pressure 20-50MPa. The second method is called a 'thermal process' which is developed through three stages. The first stage is called multi-effect boiling while the second is multi-effect evaporation. The last is called multi-stage flash. This method is appropriate [7] marked by less in costs.

#### 2. Research Objective

Design simulation station to produce electricity and water desalination to solve the problem of shortage of energy and drinking water in the Gaza Strip.

This study therefore advocates alternative energy sources generated from the sea waves. It uses water turbines to generate alternative energy. Its importance lies in reducing the costs deemed essential to generate the required energy. In this respect, the literature [7] uses solar energy in an attempt to generating energy marked by less costs through desalination of the sea water in Gaza. Differently, but related, this study uses sea waves to generate energy and seeks to desalinate water that helps generating this energy in an effort to reduce the costs. In addition, the high rate of evaporation helps accelerate the process of desalination. The solar energy is an effective way to desalinate the water of the Mediterranean to the extent that it is sufficient to provide the whole Arab countries with fresh drinking water [9].

#### 3. Gaza Strip

In the Gaza Strip, the electricity energy has been worsening since 2007 due to the economic siege imposed on the Strip ever since. Its actual need of this energy is 420 Megawatts. In reality, the Strip receives only 218 Megawatts from several donors. In addition, a lack of alternative fuel to diesel emerges. This lack has ever since affected the everyday life in the Strip in relation to mobility, electricity supply and education. Hence, there is a serious lack in energy supply that provokes this study to seek alternatives sources of energy.

Briefly, the Gaza Strip is a coastal area, having neither mountains nor rivers, located on the far eastern part of the Mediterranean, with a total area of 365 kilo meters square. Gaza city is its capital inhabited by 450,000 residents, representing 60% of the total population, that is, 1.600.000 inhabitants in 2009 (Centre for Palestinian statistic). The city of Gaza is of particular importance to this study due to its strategic location, economic and architectural significance. The coastal area of the Strip is almost sandy beaches that are in their almost linear in shape, except around K/Younis city where the coast has curves but returns to its linear shape toward the south until the border with Egypt. In the section that follows, the geology of the coastal area in the Strip is further explored.

As discussed, analysis in this article seeks a practical approach to the energy shortages through the lens of using sea weaves. The energy sources available in the Gaza Strip, for example the sun, wind and water energy, could be used to substitute the shortages in electrical power supply generated from traditional energy sources.

As far as the Gaza Strip is concerned, the energy generated from the water weave's energy is effective mainly because of the very expansive fuel prices in comparison with the neighboring countries, in addition to insufficient energy sources available in the Strip which would fulfill the required demand. The economic siege is blamed because it precludes the imports of goods associated with fuel. As a result, fuel prices sharply increase in the Strip. In this vein, the approach sought in this study has at its core the reduction of cost necessary to generate electricity from sea waves, followed by having fresh drinking water through heat processing through the solar energy. The aim is achieving a decrease in the cost related to producing kilo watts electricity so that this cost becomes equal to that of the energy generated from traditional fuel sources.

## 4. The Physical and Heat Characteristic of the Mediterranean

Tables 1 [12], [13], show on the one hand that the thermal characteristics of the Mediterranean Sea when the concentration of salt (35g/kg). These tables also echo the use of sea water to generate pure energy along the seasons of the year without a change in the operational characteristics.

**Table 1.** The temperature of sea surface  $C^0$ 

Months	Temperature C <sup>0</sup>	Months	Temperature C <sup>0</sup>	
December	20	June	24	
November	23	May	21	
October	26	April	19	
September	27	March	17	
August	28	February	17	
July	27	January	18	

On the other hand, the tidal around the world show disparities. In some case, the highest is in Fundi golf, reaching 15 m in Minas. In other areas, the water level

increases and decreases whilst noting the difference tidal power one foot only 30.5 cm. such as the Mediterranean Sea, due to the Mediterranean limited because it is surrounded from all sides.

In the Gaza Strip, there has not been any data that reports about the tidal power. However, the nearest city is Ashdood, 40 km northern the strip, located at latitude 31/50 and longitude 34/38. The tidal power at Ashdood is 01 to 0.6; the zero level is 8.1 cm below sea water, located between 13.6 cm below sea level and 15.1 cm above sea level [14]. Scientist expect due to the change in the climate in the world and rising temperature surrounding environment due the effect of greenhouse, that leads to thermal changes in the physical and chemical of water Mediterranean. which affects the average sea level rise of 0.4 to 1 m.

In addition, the considered evaporation occurring in the Mediterranean Sea is higher than the rainfall and river water flowing. In particular, causes the decrease in water level and second an increase in salt level in the east.

In turn, these two factors have an impact on water circulation and a large extent coupled with the proportions of evaporation being increased in the eastern part in particular, in addition to an increase in the salt level. Influence push cold water slightly saline from Atlas eastward through Gibraltar, the water causing hotter and higher salinity, then water go down in depths of the East to return again to the west toward the Atlantic in rotational movement causing high waves. That could be utilized to generate energy from motion and height of waves.

From the above we conclude possible to use this increase in thermal properties of sea water in the production of energy and also in the process of desalination, for example, evaporation increased working to increase the volume vapor that take to increase the pressure and heat capacity of water this fact causes us to think about the actual utilization in the production of energy and desalination sea water or find a composite process of energy production and desalination.

The View (Franz T) on desalination of sea water Mediterranean through methods concentration of solar energy to get fresh water, through the possibilities describe it safety and continuous and cheap and large enough to cover the shortage in the Arab States and the Middle East, Desalination experiments proved that per square kilometer of land produces 60Million m<sup>3</sup>/year of fresh water [9]. Polluted water in the Gaza Strip is seriously affecting people's health and the situation looks set to get worse, the UN warns in a new report. Gaza's rapidly growing population of about 1.64 million - expected to increase by 500,000 by 2020 - could soon lose its main source of fresh water, the underground coastal aquifer, which could become unusable by 2016, with the damage irreversible by 2020, Clean water is limited for most Gazans to an average of 70-90 liters per person per day, compared to the minimum global World Health Organization (WHO) standard of 100 liters a day, Meanwhile, the report projects demand for water of 260 Million m<sup>3</sup>/year in 2020, an increase of about 60 percent from today [20].

**Table 2.** The amount of water required and available and consumed and the amount of shortfall in the Gaza Strip [21]. Million cubic meters / year

The Real shortage	Water consumed	Total losses	$\nabla \mathbf{Q}$	Water supplied	Water Required	Sector
31.5	54.9	42.8	11.3	97.7	86.4	Gaza Strip

 $\nabla$  Q = The difference between the required and supplied The Real shortage = The difference between the required and the consumer

From the above table that the Palestinian water sector Suffers from shortage water that conclude that the percentage of water shortage 36.45%. And the demand for water will increasingly acute in the future, as a result of economic growth and the rapid increase in population growth.

#### 5. Energy Situation in the Gaza

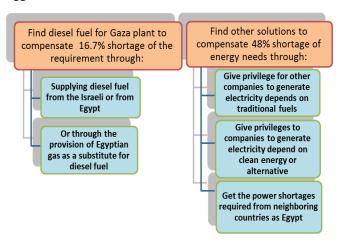
This study suggests a solution to the shortage power in Gaza, which needs at least 420 MW per day, enough needs

immediate energy to the Gaza Strip without taking consideration any future increase on energy, The Gaza Strip gets energy from several directions: from Egypt nearly 28 MW and 120 MW from Israel and generate power station 70 MW (Owns the Gaza Strip one station to generate electricity). It is conclude that there is a shortage of 48% of the electrical energy needed by Gaza. And Increased electricity consumption and Yearly loads (7% annually) [22]. Required is to compensate for the shortage of electrical power needed by Gaza, taking into account the change in the amount of energy produced from the station and also the amount of energy that we get from neighboring countries variable. That is presented by the following table

Table 3. Available quantities of electrical energy in the Gaza Strip

Cause of the instability of the quantity	Quantity fixed or variable	Shortage MW	Destination obtained	The amount of energy available MW
Political	variable	300	Israel	120
Political	variable	272	Egypt	28
Political and economic	variable	202	Gaza	70

Therefore, the required finding solutions to the energy shortage in the amount of 64.7% of the total energy requirement of the Gaza Strip through the following suggestions:



**Fig. 1.** Suggestions to solve the problem of power in the Gaza Strip

To undertake practical steps for solving shortage of electric power in the Gaza Strip as a case study by producing energy from the sea of Gaza. should consider the following things: the cost of production of the power plant and the possibilities available material and human resources and ability to implement the project and the recommendations of the scientists that renewable energy is the energy of the future and effective. Therefore we designed a system's composite production of clean energy (Fig. 2), which controlled movement of sea water for the production of energy through the design and construction two pools in deep sea from the beach, by building through a length of 1000 in the sea,

#### 6. The Energy Generated from Two Overtopping

As shown in Fig. 3, this project consists of two overtopping; the first is at length of 350 m and at width of 100 m and at depth of 20 m. The aim is the transfer of water through turbines to the other overtopping. The latter empties the water in the effort to generate energy through the lens of dynamic energy. This overtopping is larger than the first one, at length of 500 m, width at 100 m and depth at 20 m. Note that the depth does change in the first one but changes in the second overtopping that the latter's depth reaches 10 m. Another note is that there is a change in water depth outside the overtopping starting from the 0 level at beach.

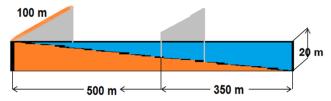


Fig. 2. Two overtopping, the water level and the second for water discharge

The reason for the two overtopping lies in the ability to control the transfer of energy to the second overtopping, in addition to measure the quantity of energy generated from fixed water quantity in the overtopping. Moreover, the water transfer from the first overtopping is at 15 m depth in an attempt to enhance the option of filtering the solid materials, including salt and ferrous sulfate for example. Also, the level of height reaches 30 m including the 20 m using an opening that depends on water level inside the overtopping.

• The quantity of energy measured in Joel generated from emptying the second overtopping E<sub>1</sub>;

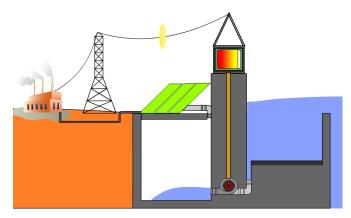



Fig. 3. Generating electrical energy from the first basin

 The energy generated from the water volume of the waves that their level is above overtopping E<sub>2</sub> measured in Joel



**Fig. 4.** Energy generated from the water volume of the waves It is possible to obtain the maximum energy as follow:

$$\mathbf{E_{total}} = \mathbf{E_1} + \mathbf{E_2} \tag{1}$$

The energy generated is the sum of potential and kinetic energy which depends on the height of the water level in the overtopping (h)

$$E = m.g.h + 0.5 m v^2$$
 (2)

It is possible to ignore the kinetic energy in case is the water level in the first overtopping is static

E\* is the energy generated in kW

$$E^* = m^* [g.h + 0.5 V^2]$$
(3)

$$E^* = f^* [\rho.g.h + 0.5 \rho.V^2]$$
 (4)

$$E^* = f^* [P + 0.5 \rho.V^2]$$
 (5)

$$f^* = A.V \tag{6}$$

f\* is the average change in water volume.

h The height level of energy column.

P Water pressure that depends on water level.

 $V^2$  The quarter of water speed.

ρ Water density.

A The area of cross section to the water pipe of turbine.

# 7. The Factors Affecting Electricity in Two Overtopping are as follow:

- The ability to empty overtopping 2 and the empty level that affects E<sub>1</sub>
- The waves in relation to volume that depends on the sea waves' level that also affects E<sub>2</sub>

Wave height is unstable and this affects the ability generated from the turbine, So it must find a way to discharge the second basin for continue the process of generating electricity without standing, That Method of discharge through the distillation of water basin to become drinkable, So we solve the problem of shortage of drinking water and a shortage of electrical power in the Gaza Strip.

In the following figure shows the case of a stagnation in the station due to equal the level of the water in the basins,

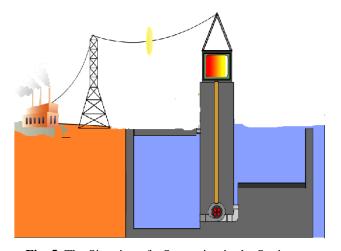


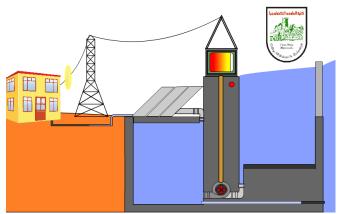
Fig. 5. The Situation of a Stagnation in the Station

This situation caused reduce the generation of electricity or stoppage, therefore a solution to this situation is the hybrid the station

# 8. The Second Part of the Project: suggestion builds a hyper station to produce power electricity from sea water and desalination.

Analysis of this part is concerned with how to empty the water included in the second overtopping, cost effective, as follows:

The water emptied could be therefore used for desalination water. The water included in the second overtopping has a high heat feature enabling the evaporating quantity to be at the maximum. As such, the solar energy could be used as the difference in the temperatures as shown in Table 2 is all through the year. Therefore, the change in the heat feature is almost stable throughout the four seasons. The Gaza Strip critically lacks appropriate sources to offer fresh drinking water. In response, heat analysis is advocated in this study which uses a concentrated sun light. The latter enables evaporating the sea water in an effort to arrive at fresh drinking water, as shown in Fig. 6.



**Fig. 6.** A hyper station to produce power electricity from sea water and desalination.

This composite system works to reduce costs energy through desalination process water of pool discharge, so that whenever decreased the amount of water in the second pool through: the desalination process, evaporation and low level of pool by the tidal, that increase the amount of energy generated from the power plant water.

for example a low level of the second overtopping using tidal power, estimated at 0.3 m to 0.5 m depth, a possible exclusion of  $15000 \text{ m}^3$ .

There is the possibility to change the temperature of the water depth in the overtopping to reach 90 C<sup>0</sup> [15]. Such system enables the capacity to store the sun light while noting that the color of the depth is dark to absorb the sun energy, heating the salted water situated deeply. Another note is that the deep water has a high pressure due to increasing its temperature in comparison with the surface. This pressure helps pump the water included in the second overtopping in the designated pipes [16].

In accord to the international records, concerned with high waves and mobilized by wind at speed ranging from 10 to 100 KW/m, the energy is generated upon the sea waves' height, its length, duration and the speed frequency. The

Mediterranean area and North African coast, for example, show a record of generating energy that ranges between 10 and 20 KW/m, whilst noting that the climate enhances the opportunity in these particular areas to generate energy from sea wave's movement [17]. Moreover, waves that are far away from the beach show an increase level of generated energy. However, all these ideas remain under investigation, including those commercial ones [18]. The cost of one (kw) is a critical factor in this project which is estimated to be between 400 and 600 US Dollars, excluding the maintenance and operation costs for the first two years [19]. In this vein, desalination adopted here helps reduce the costs to the half to the extent that the costs calculated upon two years will be much less than that generated in the central electricity power station.

Nevertheless, waves naturally are varied in relation to height marked by being chaotic. The key aspects necessary to observe the height and strength of the waves represented in the energy column (H) and time period (T) are as follow:

P is power per unit length of wave front (W/m)

$$P = \frac{F \cdot C \cdot T}{8\pi \cdot a} \tag{7}$$

$$F = \rho.a^2 .H. T^{-2}$$
 (8)

F: force of water wave

P: density of the water (kg/m<sup>3</sup>)

C: gravity (m/s<sup>2</sup>)

a: amplitude of water wave (m)

T: Time period of wave (s)

H: high wave (m)

Overall, in case the sea waves are large in size the generated energy for each meter is enhanced. Also, this energy is determined by waves' strength, speed and the time at which such waves occur.

The results of the energy generated by the turbine nearly 70 to 120 MW dependent on the production of drinking water from the desalination process .Possible to build another stations to increase production if that necessary .

#### 9. Conclusion

- 1. The heat properties that characterize the Mediterranean Sea in the Gaza Strip, we can exploit it to generate renewable energy with high efficiency;
- 2. The water energy is an important source to generate alternative energy, especially in Gaza Strip to compensate for the shortage of electrical power;
- 3. It is feasible to reduce the high cost of construction of a hydropower station through the desalination of sea water output from the generation process through solar collectors;
- 4. It is also feasible to establish several water energy stations in the Gaza Sea to increase production, electricity generation and water desalination
- 5. The more water quantity output from desalination increased the amount of energy produced and decreased cost of kilowatt;

6. The station composite is an effective way to produce cheap energy from sea water through the utilization of solar energy for water desalination.

#### References

- [1] World Energy Council for Renewable, *Renewable Energy projects handbook*, April, 2004, pp.1-2.
- [2] C. Francesco, *Introduction to Hydropower*, 1st edition, 2011, pp.5-60.
- [3] Y. El-Kout, "Wave Energy that hopeful for Electricity", *Betina. J. Kuwait*, Vol. 66, pp.22-23, 2011.
- [4] F.Trieb, H.Elnokraschy, "Concentrating Solar Power for Seawater Desalination", *IWCT 12 Conference*, Alexandria, pp. 2-13, 27-30 March 2008.
- [5] A Syrian Engineer receive award for innovative approach towards generating energy from waves (2006), Site for afkaaar and scientific knowledge, accessed April 2012, http://www.afkaaar.com/html/article470.html
- [6] J. Vining and A. Muetze, "Ocean Wave Energy Conversation", (2005), University of Wisconsin, accessed April 2012, http://www2.warwick.ac.uk/fac/sci/eng/staff/am/conferencepublications/ias37p2.pdf
- [7] L.Hamdan., M.Zarei, R.Russell, E.Gardner, "Sustainable water and energy in Gaza Strip", *Renewable Energy J.*, Vol. 33, pp. 1137–1146, 2008.
- [8] O. Fadel, "Waves Energy Station", (2010), accessed April 2012, http://www.kawngroup.com
- [9] G. Narayan, M. Sharqawy, E. Summers, "The potential of solar-driven humidification—dehumidification desalination for small-scale decentralized water production", *International Journal of Renewable and Sustainable Energy Reviews*, Vol. 14, Issue 4, pp. 1187—1201, 2010.
- [10] Palestinian National Authority, Ministry of Transportation and Coastal Ports, Coastal Ports Division (2005), accessed April 2012, http://www.wafainfo.ps/pdf/SeaTrans.pdf
- [11] M. Ali, "The Coastal Zone of Gaza Strip-Palestine Management and problems" (2002), accessed April 2012, http://overfishing.org/interesting/documents/fisheries\_gaz a/2002\_gaza\_briefing\_paper.pdf
- [12] Ashkelon Shimshon Water Temperature and Wetsuit Guide, (Israel Tel Aviv and South), accessed April 2012, http://www.surf-forecast.com/breaks/Ashkelon/seatemp.
- [13] Thermo physical properties of seawater, accessed April 2012, http://web.mit.edu/seawater/Seawater\_Property\_Tables.pdf.
- [14] A. Madi, Use of indicators in ICZM-Case Study Gaza Coastal Strip (2006), accessed April 2012, http://www2.gtz.de/Dokumente/oe44/ecosan/en-use-of-indicators-in-ICZM-2006.pdf.

### INTERNATIONAL JOURNAL of RENEWABLE ENERGY RESEARCH Alaa MA Musalam , Vol.4, No.1, 2014

- [15] A. Abdallah, Centre for EL-Faqeeh for Research & Development, Solar Ponds, (1997), accessed April 2012, http://www.fakieh-rdc.org/images/42111.pdf.
- [16] A. Musalam, "Water as a Possible Energy Resource to the Shortages in Electrical Power Supply: The Gaza Strip Case", International Journal of Renewable Energy Research-IJRER, Vol 3, No 1 (2013), pp. 8-13
- [17] E. Baddour, "Energy from waves and tidal currents, Institute for Ocean Technology", National research Council,(2004), accessed April 2012, http://s3.amazonaws.com/zanran\_storage/tecnet.pte.enel.i t/ContentPages/106131895.pdf
- [18] A.Clement, P.Mccullen, A.Falcao, "Wave energy: Current Status and perspectives", *Journal of Renewable and Sustainable Energy Reviews*, Vol. 6, pp. 405-431.

- [19] M. Gorlov, "Hydraulic Cross Flow Turbines", (2005), accessed April 2012, http://hydropower.inel.gov/hydrokinetic\_wave/pdfs/day1/05\_crossflow\_turbine.pdf
- [20] Humanitarian news and analysis, "OPT: Gaza's water could be undrinkable by 2016", (2013), accessed February 2012, http://www.irinnews.org/Report/96209/OPT-Gaza-s-water-could-be-undrinkable-by-2016
- [21] Palestinian Water Authority," Water Information System". A Rum Allah , (2011) Palestine.
- [22] Authority of the Energy and Natural Resources," The fact power in the Gaza Strip", (2013), accessed November 2013, http://www.penra.gov.ps